3535 Top View UV Chip LEDs Technical Data Sheet

Part No.: DL-TOP3535UVC-UV275Z

### Features:

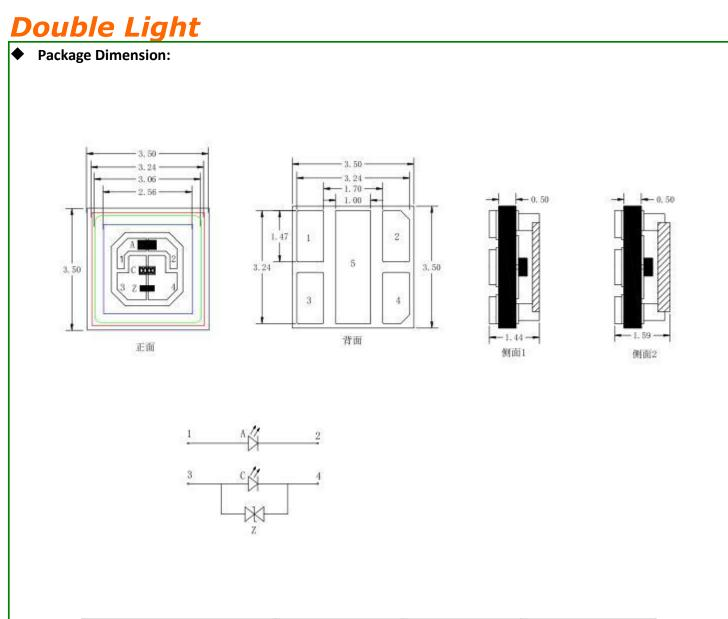
- 1. P-LCC-4 package.
- 2. White package.
- 3. Optical indicator.
- 4. Colorless clear window.
- 5. ESD protection
- 6. Ideal for backlight and light pipe application.
- 7. Inter reflector.
- 8. Low current (2mA) operation.
- 9. Wide viewing angle.
- 10. Suitable for vapor-phase reflow, infrared reflow and wave solder processes.
- 11. Computable with automatic placement equipment.
- 12. Available on tape and reel (12mm Tape).
- 13. The product itself will remain within RoHS compliant Version.

## Descriptions:

 The TOP3535 is available in soft red, orange, yellow, green, blue and white. Due to the Package design, the LED has wide viewing angle and optimized light coupling by inter reflector, this feature makes the SMT TOP LED ideal for light pipe Application. The low current requirement makes this device ideal for portable equipment or any other application where power is at a premium.

## • Applications:

- 1. Automotive: Backlight in dashboards and switches.
- 2. Telecommunication: Indicator and backlight in telephone and fax.
- 3. Indicator and backlight for audio and video equipment.
- 4. Indicator and backlight in office and family equipment.
- 5. Flat backlight for LCD's, switches and symbols.
- 6. Light pipe application.
- 7. General use.
- 8. For disinfection



Part No.	Chip Material	Lens Color	Source Color	
DL-TOP3535UVC-UV275Z	GaN	Water Clear	UV	

Notes:

- 1. All dimensions are in millimeters (inches).
- 2. Tolerance is  $\pm$  0.25mm (.010") unless otherwise specified.
- 3. Specifications are subject to change without notice.

#### Absolute Maximum Ratings at Ta=25 ℃ Symbol Parameters Max. Unit **Power Dissipation** PD 200 mW Peak Forward Current IFP 200 mΑ (1/10 Duty Cycle, 0.1ms Pulse Width) Continuous Forward Current 60 IF mΑ **Reverse Voltage** VR 5 V -40°℃ to +80°℃ **Operating Temperature Range** Topr Storage Temperature Range -40°℃ to +85°℃ Tstg Tsld 260 $^{\circ}$ C for 5 Seconds Soldering Temperature

### Electrical Optical Characteristics at Ta=25 $^\circ \!\! \mathbb{C}$

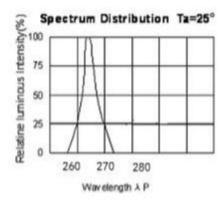
Parameters	Symbol	Min.	Тур.	Max.	Unit	Test Condition
Radiant Power	Ee	4.0		6.0	Mw	IF=40mA
Viewing Angle	201/2		120		Deg	IF=40mA
Peak Wavelength	wp	270		280	nm	IF=40mA
Spectral Line Half-Width	Δλ		10		nm	IF=40mA
Forward Voltage	VF	4.1	5.2	6.5	V	IF=40mA
Reverse Current	IR			1	μA	V <sub>R</sub> =5V

Notes:

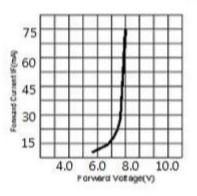
- 1. Luminous intensity is measured with a light sensor and filter combination that approximates the CIE eye-response curve.
- 2.  $\theta_{1/2}$  is the off-axis angle at which the luminous intensity is half the axial luminous intensity.
- 3. Intensity is measured by Doublelight equipment on Top LED in the same lot

## Typical Electrical / Optical Characteristics Curves

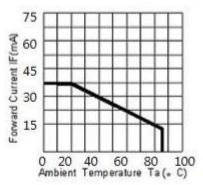
(25  $^{\circ}$ C Ambient Temperature Unless Otherwise Noted)



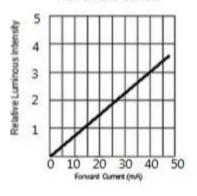
Forward Current vs. Forward Voltage



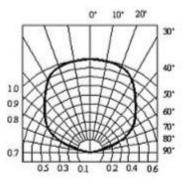




Relative Luminous Intensity vs Forward Current



### Radiation Diagram



## • Reliability Test Items And Conditions (Per Chip):

The reliability of products shall be satisfied with items listed below:

Confidence level: 90%.

LTPD: 10%.

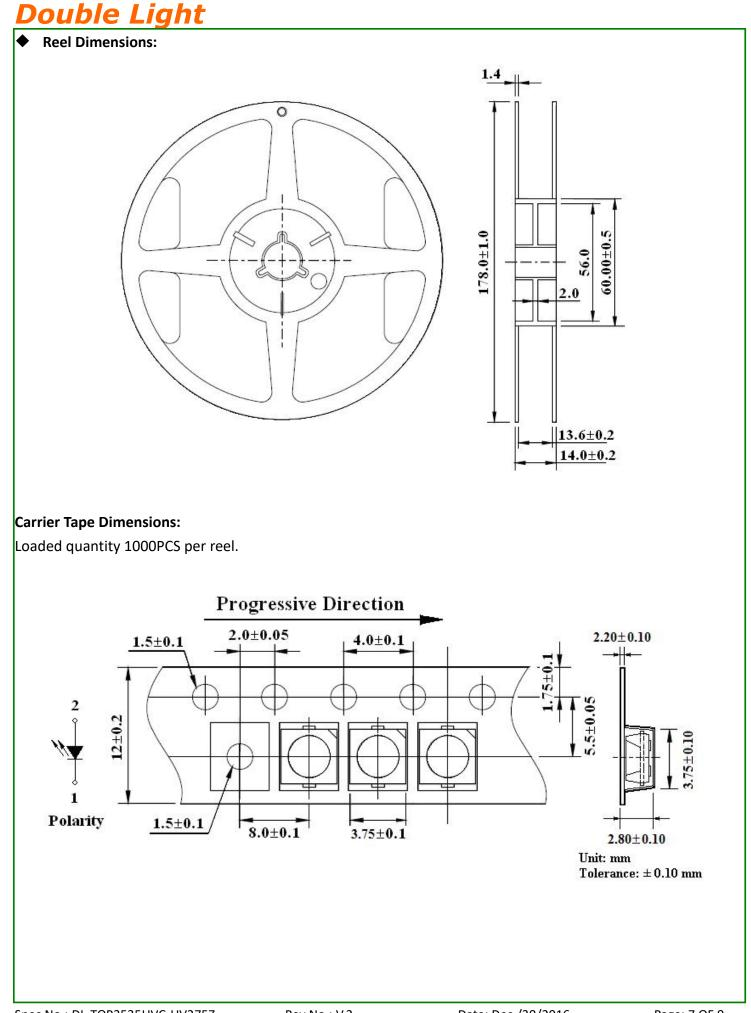
### 1) Test Items and Results:

No.	Test Item	Test Hours/Cycles	Test Conditions	Sample Size	Ac/Re
1	Resistance to Soldering Heat	6 Min	Tsld=260±5℃, Min. 5sec	25pcs	0/1
2	Thermal Shock	300 Cycles	H: +100 °C 5min ∫ 10 sec L: -10 °C 5min	25pcs	0/1
3	Temperature Cycle	300 Cycles	H: +100℃ 15min∫5min L: -40℃ 15min	25pcs	0/1
4	High Temperature Storage	1000Hrs.	Temp: 100℃	25pcs	0/1
5	DC Operating Life	1000Hrs.	IF=20mA	25pcs	0/1
6	Low Temperature Storage	1000Hrs.	<b>Temp: -40</b> ℃	25pcs	0/1
7	High Temperature/ High Humidity	1000Hrs.	85℃/85%RH	25pcs	0/1

## 2) Criteria for Judging the Damage:

Item	Symbol	Test Conditions	Criteria for Judgment		
			Min	Max	
Forward Voltage	VF	IF=20mA		F.V.*)×1.1	
Reverse Current	IR	VR=5V		F.V.*)×2.0	
Luminous Intensity	IV	IF=20mA	F.V.*)×0.7		

\*) F.V.: First Value.



## Please read the following notes before using the product:

1. Over-current-proof

Customer must apply resistors for protection, otherwise slight voltage shift will cause big current change (Burn out will happen).

2. Storage

2.1 Do not open moisture proof bag before the products are ready to use.

2.2 Before opening the package, the LEDs should be kept at 30  $^\circ\!\mathrm{C}$   $\,$  or less and 90%RH or less.

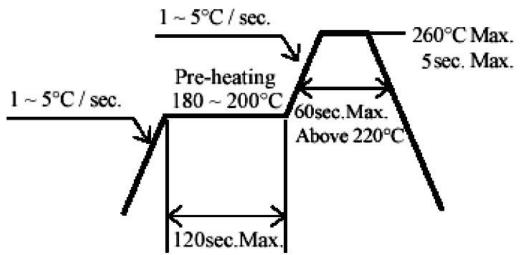
2.3 The LEDs should be used within a year.

2.4 After opening the package, the LEDs should be kept at 30  $^\circ\!\mathrm{C}$   $\,$  or less and 70%RH or less.

2.5 The LEDs should be used within 168 hours (7 days) after opening the package.

2.6 If the moisture adsorbent material (silica gel) has fabled away or the LEDs have exceeded the storage time, baking treatment should be performed using the following conditions. Baking treatment:  $60\pm5^{\circ}$ C for 24 hours.

- 3. Soldering Condition
  - 3.1 Pb-free solder temperature profile.

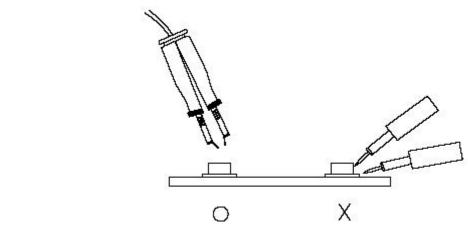


- 3.2 Reflow soldering should not be done more than two times.
- 3.3 When soldering, do not put stress on the LEDs during heating.
- 3.4 After soldering, do not warp the circuit board.
- 4. Soldering Iron

Each terminal is to go to the tip of soldering iron temperature less than  $260^{\circ}$ C for 5 seconds within once in less than the soldering iron capacity 25W. Leave two seconds and more intervals, and do soldering of each terminal. Be careful because the damage of the product is often started at the time of the hand solder.

5. Repairing

Repair should not be done after the LEDs have been soldered. When repairing is unavoidable, a double-head soldering iron should be used (as below figure). It should be confirmed beforehand whether the characteristics of the LEDs will or will not be damaged by repairing.



### 6. Caution in ESD

Static Electricity and surge damages the LED. It is recommended to use a wrist band or anti-electrostatic glove when handling the LED. All devices, equipment and machinery must be properly grounded.